10-key CCT Remoter (R2,R2-1)



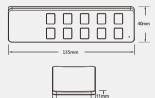
Summary

- . Apply to WW+NW, WW+NW+CW LED lamp, adjust color temperature and brightness.
- Adopt 2.4GHz wireless technology. remote distance up to 30m.
- · Can match one or more controller or smart lamps.
- · CR2032 button battery power supply.
- . Operate with LED indicator light.

Technical Parameters

- Output signal: RF(2.4GHz)
- Working voltage: 3VDC(CR2032)
- Working current: < 20mA
- Standby current: <4μA
- . Standby time: 12 months
- Remote distance: 30m
- Working temperature: -30°C~55°C
- Dimension: L135×W40×H11mm
- Weight: 41g

Dimension



Match method

For controller with match key

- Match: Short press match key, within 5s, press any key of the remoter.
- Delete: Long press match key for 5s, delete all matched remoters.

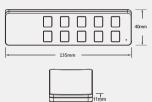
For panel controller

- Match: Turn on light, turn off, immediately press on/off key for 5s, within 5s, press any key of the remoter.
- Delete: Turn on light, turn off, immediately press on/off key for 10s, delete all matched remoter.

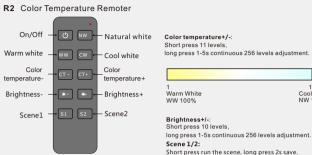
For smart lamp or controller without match key

- Match: Switch off the power, then switch on power again.
 - short press on/off key 3 times on the remoter quickly within 5s after power on, the link is done once the light blinks 3 times.
- · Delete: Switch off the power, then switch on power again,
 - short press on/off key 5 times on the remoter quickly within 5s after power on, the unlink is done once the light blinks 5 times

Note: 4 zone remoter must use zone key match each zone receiver.

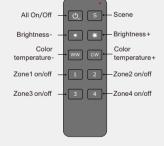


Key function



Note:Before the first use, please remove the insulating film on the battery.

R2-1 4 zone Color Temperature Remoter



All On/Off:

Turn on/off all four zone light.

Color temperature+/-:

Adjust current selected zone color temperature, Short press 11 levels,

Cool White

NW 100%

long press 1-5s continuous 256 levels adjustment.

Warm White Cool White WW 100% NW 100%

Brightness+/-:

Adjust current selected zone brightness. Short press 10 levels.

long press 1-5s continuous 256 levels adjustment.

Zone 1/2/3/4 on/off:

Short press select zone and turn on/off zone light, long press 1-5s continuous 256 levels brightness adjustment.

Scene:

Short press run the scene, long press 2s save.

4 zone run or save synchronously.

Malfunctions analysis & troubleshooting

Malfunctions	Causes	Troubleshooting
No response from the remoter	The battery has no power. Beyond controllable distance. The controller did not match the remoter.	Replace battery. Reduce remote distance. re-match the remoter.

Safety & Warnings

- 1. When installing battery, pay attention to the battery positive and negative polarity.
- 2. When remote distance becomes smaller and insensitive, replace the battery.
- 3. A long time without the remote control, remove the battery.
- 4. Gently handle remoter, beware of falling.
- 5. This product is suitable for cleaning, drying, and suitable temperature.

Warranty Agreement

- 1. 3-year warranty:
- The warranty is for free repair or replacement and covers manufacturing faults only.
- Do not include fees of on site maintenance and consumable parts.
- 2. Limited Warranty
- Artificial damage caused by improper use, such as use inappropriate power supply, improper accessories, improper installation, did not follow the instructions, error using or negligence.
- Any damages caused by force majeure, such as natural disaster, abnormal voltage.
- The normal use of products caused by aging, wear and tear, but it does not affect the normal use.