User Guide

2 Channel Dual Color LED RF Controller

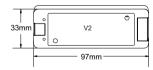
Summary

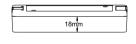
- RF controller with 2 channel PWM constant voltage or constant current output,
- Default as dual color(WW/CW) controller, need match dual color RF remote.
- Can also be used as single color dimming controller, strong compatibility.
- . Smooth dimming and switch without any flickering.
- Full compatibility with a variety of single color, dual color RF remote.
- . Adopt 2.4GHz wireless technology, remote distance up to 30m, one receiver can accept up to 10 remote control.
- Can be WiFi controlled by APP installed on IOS or Android mobile devices while working with WiFi-Relay
- · Work with power repeater to expand output unlimitedly.

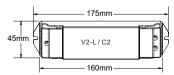
Technical parameter

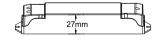
Model	Input voltage	Output current	Output power	Output type	Size(mm)
V2	12-24VDC	2CH,5A/CH	2 x (60-120)W	Constant voltage	97x33x18
V2-L	12-36VDC	2CH,8A/CH	2 x (96-288)W	Constant voltage	175x45x27
C2	12-48VDC	2CH,150-1800mA (customized)/CH	2 x (1.8-86.4)W	Constant current	175x45x27

Dimension

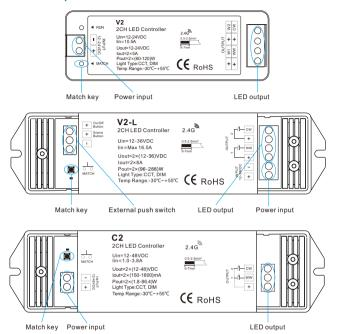








Interface specification



Match quide

V2 / V2-L / C2 receiver match with all kinds of single or multiple zone 2.4G RF remote controller. After match different color RF remote, the receiver become the same color controller.

1. Match: Short press match key, within 5s, press on/off key or zone key of the remote.

- 2. Delete: Long press match key for 5s, delete all matched remote.
- 3. Multiple zone remote only use zone key to match each zone receiver.

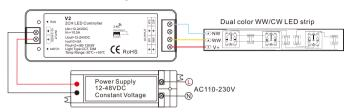
External push switch (optional for V2-L)

- On/Off
- 1. Short press: Turn on/off light.
- 2. Long press(1-5s): When light is on, increase or decrease brightness continuously.
- Scene
- 1. Short press: Select 8 scenes.
- 2. Long press(10s): When multiple controllers share a scene key, achieve simultaneous select.

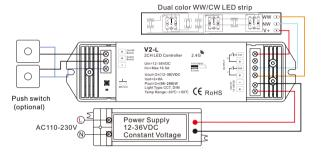
3. Long press(10s): When multiple controllers share a on/off key, achieve simultaneous adjustment.

Wiring diagram

V2 connect with dual color light

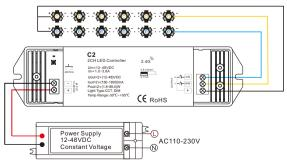


• V2-L connect with dual color light



· C2 connect with dual color light

Drives 1-13pcs Hi-power LED per channel x 2CH



Power supply select guide

For V2, LED power supply voltage select:

- 12V lamp, Input 12V power supply, each channel can load 0~60W.
- 24V lamp, Input 24V power supply, each channel can load 0~120W,
 The power supply power must larger than load power 20%.

For V2-L, LED power supply voltage select:

- 12V lamp, Input 12V power supply, each channel can load 0~96W,
- 24V lamp, Input 24V power supply, each channel can load 0~192W.
- 36V lamp, Input 36V power supply, each channel can load 0~288W,
 The power supply power must larger than load power 20%.

For C2, LED power supply voltage select:

- Input 48V power supply, each channel can series connect 1~13pcs LED,
- Input 36V power supply, each channel can series connect 1~10pcs LED.
- Input 24V power supply, each channel can series connect 1~6pcs LED,
- Input 12V power supply, each channel can series connect 1~3pcs LED.

Malfunctions analysis & troubleshooting

Malfunctions	Causes	Troubleshooting	
No light	No power. Wrong connection or insecure.	Check the power. Check the connection.	
Wrong color	1. Wrong connection of WW/CW wires.	1. Reconnect WW/CW wires.	
No response from the remote	The battery has no power. Beyond controllable distance. The controller did not match the remote.	Replace battery. Reduce remote distance. Re-match the remote.	

Safety information

- 1. The product shall be installed and serviced by a qualified person.
- 2. This product is non-waterproof. Please avoid the sun and rain.
- 3. Good heat dissipation will prolong the working life of the controller. Please ensure good ventilation.
- Please check if the output voltage of any power supplies used comply with the working voltage of the product.
- Ensure all wire connections and polarities are correct and secure before applying power to avoid any damages to the LED lights.
- 6. If a fault occurs please return the product to your supplier. Do not attempt to fix this product by yourself.

Warranty agreement

- 1. 5-year warranty:
- The warranty is for free repair or replacement and covers manufacturing faults only.
- Do not include fees of on site maintenance and consumable parts.
- 2. Limited warranty
- Artificial damage caused by improper use, such as use inappropriate power supply, improper
 accessories, improper installation, did not follow the instructions, error using or negligence.
- . Any damages caused by force majeure, such as natural disaster, abnormal voltage.
- The normal use of products caused by aging, wear and tear, but it does not affect the normal use.